

13 June 2022



Track record in delivering value

Strong fee growth

CAGR 2017-2021

6.7%

versus 1.2% for eurozone peers

Resilient net interest income (NII)

CAGR 2017-2021

-0.2%

versus -0.8% for eurozone peers

Low cost/income ratio

Average 2017-2021

58.9%

versus 66.4% for eurozone peers

Well-managed credit risk through-the-cycle

Average 2012-2021*

23 bps

versus 62 bps for eurozone peers

Delivering return on equity

Average 2017-2021

9.0%

on average equity**

versus 6.1% for eurozone peers

Attractive yield***

Average 2017-2021

6.1%

versus 4.2% for eurozone peers

Selected eurozone peers: ABN AMRO, BBVA, BNP Paribas, Commerzbank, Credit Agricole, Deutsche Bank, Intesa Sanpaolo, KBC, Rabobank, Santander, Société Générale and UniCredit * Risk costs over average customer lending

^{**} ING Group return on equity is calculated using IFRS-EU shareholders' equity after excluding amounts reserved for future distribution

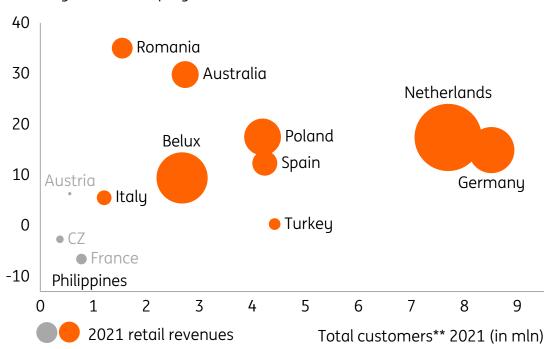
^{***} Total return (dividend + share buyback) divided by market capitalisation

Focus on scale and value

Growing the Retail customer base in an optimised network

- Focus on scale and profitability
- Exited retail activities in countries without short-term feasibility to reach sufficient scale and profitability

Country return on equity* 2021 (in %)



^{*} Based on 12.5% CET1; Country return on equity includes Retail and Wholesale activities

Serving fewer Wholesale clients while optimising RWA

- Focus on mutually beneficial relationships through a more focused Wholesale Banking network
- Reducing RWA density despite higher RWA from loan growth and regulatory impacts

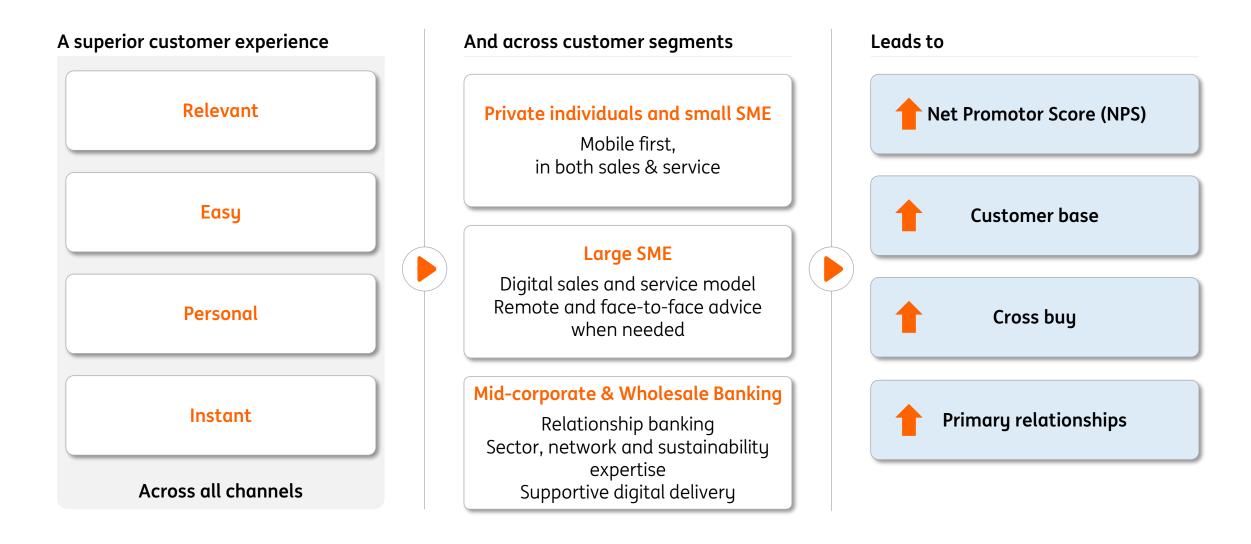
Return on equity* (in %)



^{**} Private individual customers

^{*** 2021} income includes TLTRO

Superior customer experience drives value



Innovative digital approach remains our focus

Building a leading digital bank has proven successful

Mobile is the main channel

% mobile-only customers

51% in 2021

versus 19% in 2017

Mobile is how our customers interact

% mobile interactions

91% in 2021

versus 63% in 2017

Majority of sales is digital

73%

in 2021 of the total number of sales in Retail

Growth digital investment accounts ING Germany

+40%

since start pandemic, of which 1/4th new customers

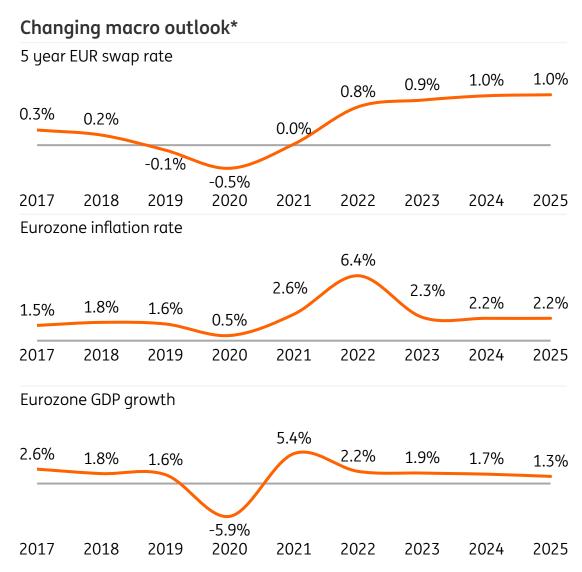
Refocusing to enable a superior customer experience

Making our processes end-to-end digital, local in Retail and global in Wholesale

Reusing our Tech components

Extending the usage of centers of excellence in our hubs

The challenging world around us



External trends



Digital is a must-have, customer expectations increasing



Heightened focus on Environmental, Social and Governance (ESG)



Growing regulatory requirements, local fragmentation remaining



War on talent



Geopolitical instability, disrupted supply chains


* 2022-2025 based on ING forecasts April 2022

Our strategy with focus on execution certainty



Sustainability future-proofs our business

Our focus SDGs* steer our Sustainability Direction









Our priorities

Capturing opportunities

Net zero commitment

Transition finance

Diversity & inclusion

Mitigating risks

Climate risk management

Environmental and social risk (ESR) policy

Our sustainability targets

We have committed to aligning with climate goals limiting the rise in global temperatures to 1.5 degrees Celsius, setting sector-specific intermediate goals matching a global emissions decrease of 45% by 2030

Net Zero alignment pathways

Intermediate targets 2030

Oil & Gas -19% financed volume (vs 2019)

Power generation -53% CO₂ emission intensity (vs 2018)

Automotive -49% CO₂ emission intensity (vs 2020)

Further intermediate sector pathways to be published in our upcoming Climate report in 2H2O22

Financing the transition

in Wholesale Banking

€125 bln volume mobilised* in 2025

Client transition pathways finalised by 2023

Financing the transition

in Retail Banking

Green alternatives for our key retail products

€1 bln annual new green financing in 2025 for SMEs and Mid Corporates**

Diversity & inclusion

70% principle for mixed teams

>30% women in senior management by 2025

^{*} Volume mobilised includes loan products, capital markets, derivatives and advisory propositions that support clients by financing their sustainable activities and in the transition to a more sustainable business model. In case of an ESG lead role the pro-rata share of the transaction is included, otherwise our final take is included

^{**} In the Netherlands, target for other countries to be determined

Our management team



Steven van Rijswijk Chief Executive Officer



Tanate Phutrakul Chief Financial Officer



Ljiljana Čortan Chief Risk Officer



Pinar Abay Market Leaders



Andrew Bester Wholesale Banking



Aris Bogdaneris Challengers & Growth Markets



Ron van Kemenade Chief Technology Officer



Marnix van Stiphout Chief Operations Officer

Important legal information

ING Group's annual accounts are prepared in accordance with International Financial Reporting Standards as adopted by the European Union ('IFRS-EU'). In preparing the financial information in this document, except as described otherwise, the same accounting principles are applied as in the 2021 ING Group consolidated annual accounts. All figures in this document are unaudited. Small differences are possible in the tables due to rounding.

Certain of the statements contained herein are not historical facts, including, without limitation, certain statements made of future expectations and other forward-looking statements that are based on management's current views and assumptions and involve known and unknown risks and uncertainties that could cause actual results, performance or events to differ materially from those expressed or implied in such statements. Actual results, performance or events may differ materially from those in such statements due to a number of factors, including, without limitation: (1) changes in general economic conditions and customer behaviour, in particular economic conditions in ING's core markets, including changes affecting currency exchange rates and the regional and global economic impact of the invasion of Russia into Ukraine and related international response measures (2) effects of the Covid-19 pandemic and related response measures, including lockdowns and travel restrictions, on economic conditions in countries in which ING operates, on ING's business and operations and on ING's employees, customers and counterparties (3) changes affecting interest rate levels (4) any default of a major market participant and related market disruption (5) changes in performance of financial markets, including in Europe and developing markets (6) fiscal uncertainty in Europe and the United States (7) discontinuation of or changes in 'benchmark' indices (8) inflation and deflation in our principal markets (9) changes in conditions in the credit and capital markets generally, including changes in borrower and counterparty creditworthiness (10) failures of banks falling under the scope of state compensation schemes (11) non-compliance with or changes in laws and regulations, including those concerning financial services, financial economic crimes and tax laws, and the interpretation and application thereof (12) geopolitical risks, political instabilities and policies and actions of governmental and regulatory authorities, including in connection with the invasion of Russia into Ukraine and related international response measures (13) legal and regulatory risks in certain countries with less developed legal and regulatory frameworks (14) prudential supervision and regulations, including in relation to stress tests and regulatory restrictions on dividends and distributions, (also among members of the group) (15) regulatory consequences of the United Kingdom's withdrawal from the European Union, including authorizations and equivalence decisions (16) ING's ability to meet minimum capital and other prudential regulatory requirements (17) changes in regulation of US commodities and derivatives businesses of ING and its customers (18) application of bank recovery and resolution regimes, including write-down and conversion powers in relation to our securities (19) outcome of current and future litigation, enforcement proceedings, investigations or other regulatory actions, including claims by customers or stakeholders who feel misled or treated unfairly, and other conduct issues (20) changes in tax laws and regulations and risks of non-compliance or investigation in connection with tax laws, including FATCA (21) operational and IT risks, such as system disruptions or failures, breaches of security, cyber-attacks, human error, changes in operational practices or inadequate controls including in respect of third parties with which we do business (22) risks and challenges related to cybercrime including the effects of cyberattacks and changes in legislation and regulation related to cybersecurity and data privacy (23) changes in general competitive factors, including ability to increase or maintain market share (24) inability to protect our intellectual property and infringement claims by third parties (25) inability of counterparties to meet financial obligations or ability to enforce rights against such counterparties (26) changes in credit ratings (27) business, operational, regulatory, reputation, transition and other risks and challenges in connection with climate change and ESGrelated matters (28) inability to attract and retain key personnel (29) future liabilities under defined benefit retirement plans (30) failure to manage business risks, including in connection with use of models, use of derivatives, or maintaining appropriate policies and guidelines (31) changes in capital and credit markets, including interbank funding, as well as customer deposits, which provide the liquidity and capital required to fund our operations, and (32) the other risks and uncertainties detailed in the most recent annual report of ING Groep N.V. (including the Risk Factors contained therein) and ING's more recent disclosures, including press releases, which are available on www.ING.com.

This document may contain inactive textual addresses to internet websites operated by us and third parties. Reference to such websites is made for information purposes only, and information found at such websites is not incorporated by reference into this document. ING does not make any representation or warranty with respect to the accuracy or completeness of, or take any responsibility for, any information found at any websites operated by third parties. ING specifically disclaims any liability with respect to any information found at websites operated by third parties remain available following the publication of this document, or that any information found at such websites will not change following the filing of this document. Many of those factors are beyond ING's control.

Any forward looking statements made by or on behalf of ING speak only as of the date they are made, and ING assumes no obligation to publicly update or revise any forward-looking statements, whether as a result of new information or for any other reason.

This document does not constitute an offer to sell, or a solicitation of an offer to purchase, any securities in the United States or any other jurisdiction.